USER MANUAL North America: English

MANUAL VERSION 02 Release date: June 2014





Configuration Guide



YouTube.com/codecorporation



www.codecorp.com

F© (€

The Code Reader[™] 6000 (Model #: CR6022_01) has been tested for compliance with FCC regulations and was found to be compliant with all applicable FCC Rules and Regulations.

IMPORTANT NOTE: To comply with FCC RF exposure compliance requirements, this device must not be co-located or operate in conjunction with any other antenna or transmitter

CAUTION: Changes or modifications not expressly approved by the party responsible for compliance could void the user's authority to operate the CR6022_01 equipment.

The Code Reader 6000 has been tested for compliance to CE standards and guidelines and was found to conform to applicable CE standards, specifically the EMC requirements EN 55024, ESD EN 61000-4-2, Radiated RF Immunity EN 61000-4-3, PFMF EN 61000-4-8, EFT EN 61000-4-4, Conducted RF Immunity EN 61000-4-6, and EN 55022 Class B Radiated Emissions and Class B Conducted Emissions.

Code voids product warranty if the hard case has been opened or tampered with in any way.

External Power Supply: MFG: Group West. Model: 6UA-05-1200. Rating: 5VDC, 1.2A.

Code Reader[™] 6000 User Manual

Copyright © 2014 Code Corporation.

All Rights Reserved.

The software described in this manual may only be used in accordance with the terms of its license agreement.

No part of this publication may be reproduced in any form or by any means without written permission from Code Corporation. This includes electronic or mechanical means such as photocopying or recording in information storage and retrieval systems.

NO WARRANTY. This technical documentation is provided AS-IS. Further, the documentation does not represent a commitment on the part of Code Corporation. Code Corporation does not warrant that it is accurate, complete or error free. Any use of the technical documentation is at the risk of the user. Code Corporation reserves the right to make changes in specifications and other information contained in this document without prior notice, and the reader should in all cases consult Code Corporation to determine whether any such changes have been made. Code Corporation shall not be liable for technical or editorial errors or omissions contained herein; nor for incidental or consequential damages resulting from the furnishing, performance, or use of this material. Code Corporation does not assume any product liability arising out of or in connection with the application or use of any product or application described herein.

NO LICENSE. No license is granted, either by implication, estoppel, or otherwise under any intellectual property rights of Code Corporation. Any use of hardware, software and/or technology of Code Corporation is governed by its own agreement.

The following are trademarks or registered trademarks of Code Corporation:

CodeXML[®], Maker, QuickMaker, CodeXML[®] Maker, CodeXML[®] Maker Pro, CodeXML[®] Router, CodeXML[®] Client SDK, CodeXML[®] Filter, HyperPage, CodeTrack, GoCard, GoWeb, ShortCode, GoCode[®], Code Router, QuickConnect Codes, Rule Runner[®], CortexRM, CortexMobile, Code, Code Reader, CortexAG, CortexStudio, CortexTools, Affinity[®], and CortexDecoder.

All other product names mentioned in this manual may be trademarks of their respective companies and are hereby acknowledged.

The software and/or products of Code Corporation include inventions that are patented or that are the subject of patents pending. U.S. Patents: 6997387, 6957769, 7428981, 6619547, 6736320, 7392933, 7014113, 7240831, 7353999, 7519239, 7204417, 6942152, 7070091, 7097099, 7621453, 8001550, 8011584

The Code Reader software uses the Mozilla SpiderMonkey JavaScript engine, which is distributed under the terms of the Mozilla Public License Version 1.1.

The Code Reader software is based in part on the work of the Independent JPEG Group.

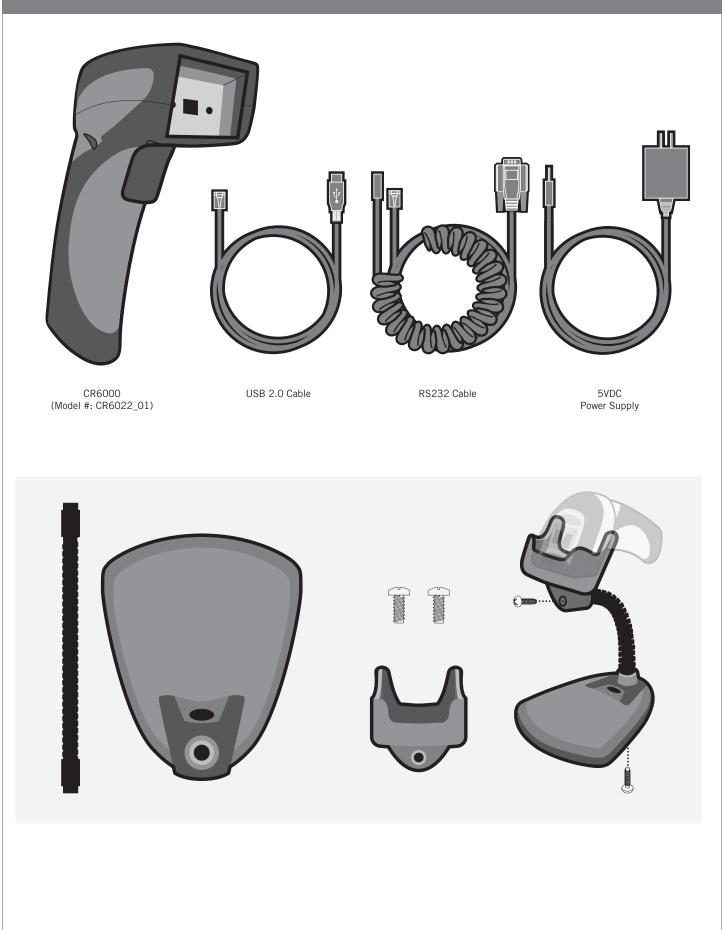
Code Corporation, 12393 S. Gateway Park Place, Ste. 600, Draper, Utah 84020

www.codecorp.com

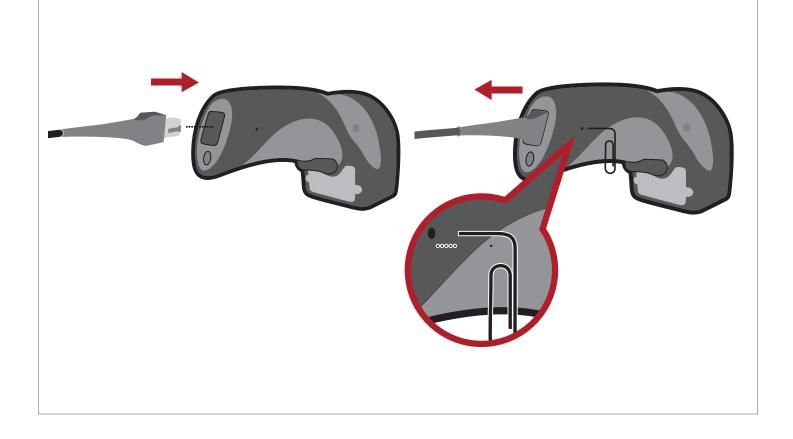
Table of Contents

1.0 - Included Items
2.0 - Attaching and Detaching a Cable
3.0 - Set Up
4.0 - Using a CR6000 Out of a Stand
5.0 - Using a CR6000 In a Stand
6.0 - Optimizing DPM Reading
7.0 - Illumination Modes and Barcode Types
8.0 - Reading Range
9.0 - Reader Feedback
10.0 - Symbologies Defaulted On
11.0 - Symbologies Defaulted Off8
12.0 - Reader ID & Firmware Version
13.0 - CR6000 Overall Dimensions
14.0 - USB Cable Example with Pinouts
15.0 - RS232 Cable Example with Pinouts9
16.0 - Reader Pinouts
17.0 - CR6000 Maintenance
18.0 - Warranty

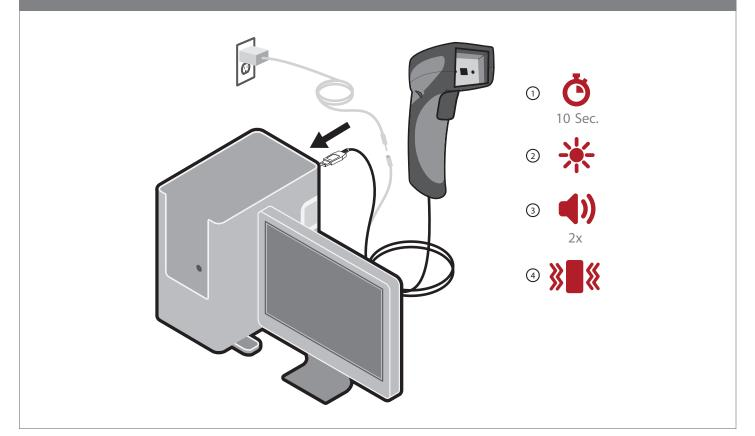
1.0 - Included if Ordered

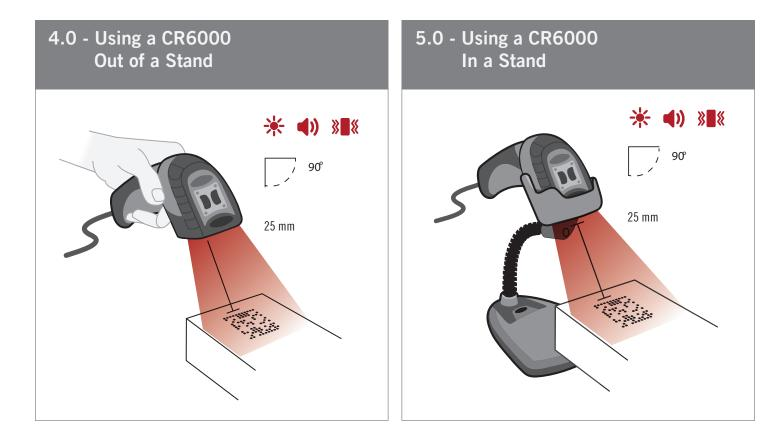


2.0 - Attaching and Detaching a Cable



3.0 - Set Up





6.0 - Optimizing DPM Reading

The CR6000 reader defaults to Auto Mode. The Reading Mode automatically adjusts to optimize performance on various DPM barcodes. If your application involves only one type of DPM barcode, the CR6000 can be further enhanced by enabling the specific Reading Mode that works best for your barcode. To optimize DPM reading, please refer to the CR6000 Configuration Guide located at www.codecorp.com/files.php.

7.0 - Reading Modes and Barcode Types

Barcode reading performance will vary depending on mark and surface type. Refer to the CR6000 Configuration Guide located. To change Reading Modes, please refer to the CR6000 Configuration Guide located at www.codecorp.com/files.php.

Reading Mode	Barcode Types
Auto (Default)	Reads dot peen and laser-etched marks by automatically adjusting the illumination for optimal reading of a variety of DPM barcodes.
Dark Field	Options: 1. Reads dot peen marks at a 15-45° angle, or 2. Reads laser-etched marks at a 90° angle, or 3. Reads dot peen marks at a 15-45° angle, and laser-etched marks at a 90° angle.
Diffuse Bright	Options: 1. Reads dot peen marks at a 90° angle, or 2. Reads laser-etched marks at a 90° angle, or 3. Reads both dot peen and laser-etched marks at a 90° angle.
Direct Bright	Reads barcodes printed on paper.
Curved Surface	Reads dot peen and laser-etched marks printed on curved surfaces at a 90° angle.

8.0 - Reading Ranges

CR	6000 High Contrast Label and DPM Performar	ice
Test Barcode	Min Inches (mm)	Max Inches (mm)
3 mil Code 39	1.0" (25 mm)	2.0" (50 mm)
7.5 mil Code 39	0.8" (20 mm)	5.9" (150 mm)
10.5 mil GS1 DataBar	0" (0 mm)	5.9" (150 mm)
13 mil UPC	0.6" (15 mm)	7.9" (200 mm)
4.2 mil DM	0.6" (15 mm)	1.8" (45 mm)
5 mil DM	0.6" (15 mm)	2.4" (60 mm)
6.3 mil DM	0.2" (5 mm)	3.0" (75 mm)
10 mil DM	0" (0 mm)	3.9" (100 mm)
20.8 mil DM	0.4" (10 mm)	7.9" (200 mm)
CR	5000 Low Contrast Data Matrix DPM Performa	nce
Test Barcode	Min Inches (mm)	Max Inches (mm)
Laser-Etched Marks	0" (0 mm)	1.4" (35 mm)
Dot Peen Marks	0" (0 mm)	2.8" (70mm)

Note: Working ranges may vary based on barcode quality and reading environment.

9.0 - Reader Feedback

Scenario	Top LED Light	Sound	Vibration
CR6000 Successfully Powers Up	Green LED Flashes	1 Beep	Handle Vibrates
CR6000 Successfully Enumerates with Host (via cable)	Green LED Light is Off	2 Beeps	Handle Vibrates
Attempting to Decode	Green LED Light is Off	None	No Vibration
Successful Decode and Data Transfer	Green LED Flashes	1 Beep	Handle Vibrates
Configuration Barcode Successfully Decoded and Processed	Green LED Flashes	2 Beeps	Handle Vibrates
Configuration Barcode Successfully Decoded but wasn't Successfully Processed	Green LED Flashes	4 Beeps	Handle Vibrates

10.0 - Symbologies Defaulted On

In addition to dot peen and laser-etched barcodes, the following symbologies are defaulted ON. To turn symbologies on or off, scan the symbology barcodes located in the CR6000 Configuration Guide located on our website at http://www.codecorp.com/files.php.

Aztec Codabar Code 39 Code 93 Code 128 Data Matrix Data Matrix Inverse Data Matrix Rectangle All GS1 DataBar Interleaved 2 of 5 PDF417 QR Code UPC/EAN/UPC-E

11.0 - Symbologies Defaulted Off

The following are symbologies that have a default of OFF. To turn symbologies on or off, scan the symbology barcodes located in the CR6000 Configuration Guide located on our website at http://www.codecorp.com/files.php.

Codablock F Code 11 Code 32 Code 39 Extended Full ASCII Code 39 Checksum Composite Han Xin Code Hong Kong 2 of 5 IATA 2 of 5 Maxicode Matrix 2 of 5 Micro PDF417 MSI Plessey NEC 2 of 5 Pharmacode Plessey Standard 2 of 5 Telepen Trioptic Postal Codes UPC-E Expansion

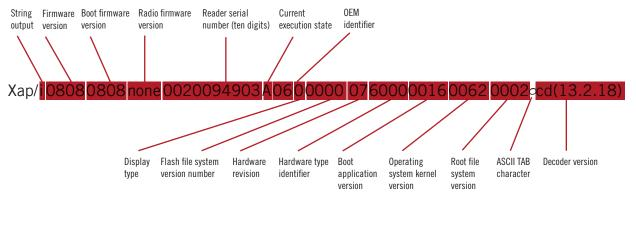
12.0 - Reader ID and Firmware Version

To find out the Reader ID and Firmware version, open a text editor program (i.e., Notepad, Microsoft Word, etc.) and read the Reader ID and Firmware configuration barcode.

Reader ID and Firmware

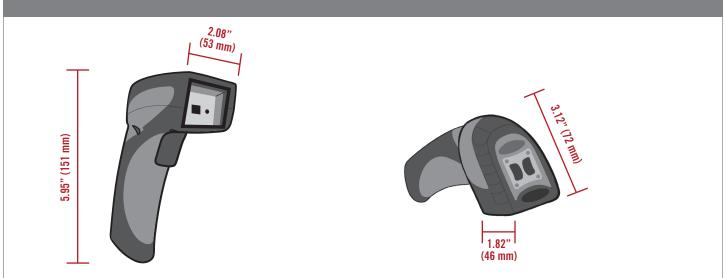


A text string indicating the firmware version and CR6000 ID number will be displayed. example: Xap/i08080808none0020309971A060000076000001600620002 cd(13.2.18) (see below):



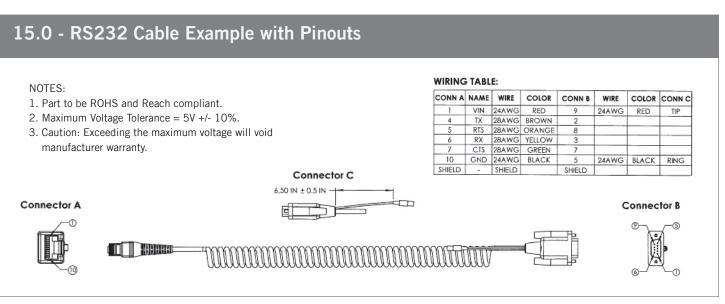
Note: Code will periodically release new firmware for CR6000 readers. For information on latest firmware visit our website at http://www.codecorp.com/codesupport.php.

13.0 - CR6000 Overall Dimensions



14.0 - USB Cable Example with Pinouts

NOTES:	CONNECTOR A	NAME	WIRE	COLOR	CONNECTOR B
1. Part to be ROHS and Reach compliant.	1	VIN	24A WG	RED	1
2. Maximum Voltage Tolerance = $5V + -10\%$.	2	DM	28A WG	WHITE	2
3. Caution: Exceeding the maximum voltage will void	3	DP	28A WG	GREEN	3
manufacturer warranty.	4	GND	24A WG	BLACK	10
	SHELL	-	SHIELD	BARE	SHELL
			-		
Connector A CONNECTOR A			CONNEC		Connector B



16.0 - Reader Pinouts

The connector on the CR6000 is an RJ-50 (10P-10C). The pinouts are as follows:

Pin 1	+VIN (5v)
Pin 2	USB_DM
Pin 3	USB_DP
Pin 4	RS232 TX (output from reader)
Pin 5	RS232 RTS (output from reader)
Pin 6	RS232 RX (input to reader)
Pin 7	RS232 CTS (input to reader)
Pin 8	External Trigger (active low input to reader)
Pin 9	N/C
Pin 10	Ground

17.0 - CR6000 Maintenance

The CR6000 needs only a minimum of maintenance to operate. A few tips are given below for maintenance suggestions.

Cleaning the CR6000

The CR6000 window should be clean to allow the best performance of the device. The window is the clear plastic piece inside the head of the reader. Do not touch the window. Your CR6000 uses CMOS technology that is much like a digital camera. A dirty window may stop the CR6000 from reading barcodes. If the window becomes dirty, clean it with a soft, non-abrasive cloth or a facial tissue (no lotions or additives) that has been moistened with water. A mild detergent may be used to clean the window, but the window should be wiped with a water moistened cloth or tissue after using the detergent.

Technical Support and Returns

For returns or technical support visit http://www.codecorp.com/codesupport.php.

18.0 - Warranty*

The CR6000 carries a three year limited warranty as described herein. The Universal Stand and Cable have a 30 day warranty period.

Limited Warranty. Code warrants each Code product against defects in materials and workmanship under normal use for the Warranty Coverage Term applicable to the product as described at www.codecorp.com/legal/warranty/term.php. If a hardware defect arises and a valid warranty claim is received by Code during the Warranty Coverage Term, Code will either: i) repair a hardware defect at no charge, using new parts or parts equivalent to new in performance and reliability; ii) replace the Code product with a product that is new or refurbished product with equivalent functionality and performance, which may include replacing a product that is no longer available with a newer model product; or ii) in the case of failure with any software, including embedded software included in any Code product, provide a patch, update, or other work around. All replaced products become the property of Code. All warranty claims must be made using Code's RMA process.

Exclusions. This warranty does not apply to: i) cosmetic damage, including but not limited to scratches, dents, and broken plastic; ii) damage resulting from use with non-Code products or peripherals, including batteries, power supplies, cables, and docking station/cradles; iii) damage resulting from accident, abuse, misuse, flood, fire or other external causes, including damage caused by unusual physical or electrical stress, immersion in fluids or exposure to cleaning products not approved by Code, puncture, crushing, and incorrect voltage or polarity; iv) damage resulting from services performed by anyone other than a Code authorized repair facility; v) any product that has been modified or altered; vi) any product on which the Code serial number has been removed or defaced. If a Code Product is returned under a warranty claim and Code determines, in Code's sole discretion, that the warranty remedies do not apply, Code will contact Customer to arrange either: i) repair or replace the Product; or ii) return the Product to Customer, in each case at Customer's expense.

Non Warranty Repairs. Code warrants its repair/replacement services for ninety (90) days from the date of shipment of the repaired/replacement product to the Customer. This warranty applies to repairs and replacements for: i) damage excluded from the limited warranty described above; and ii) Code Products on which the limited warranty described above has expired (or will expire within such ninety (90) day warranty period). For repaired product this warranty covers only the parts that were replaced during the repair and the labor associated with such parts.

No Extension of Term of Coverage. Product that is repaired or replaced, or for which a software patch, update, or other work around is provided, assumes the remaining warranty of the original Code Product and does not extend the duration of the original warranty period.

Software and Data. Code is not responsible for backing up or restoring any of software, data, or configuration settings, or reinstalling any of the foregoing on products repaired or replaced under this limited warranty.

Shipping and Turn Around Time. The estimated RMA turn-around time from receipt at Code's facility to shipment of the repaired or replaced product to Customer is ten (10) business days. An expedited turn-around time may apply to products covered under certain CodeOne Service Plans. Customer is responsible for shipping and insurance charges for shipping Code Product to Code's designated RMA facility and repaired or replaced product is returned with shipping and insurance paid by Code. Customer is responsible for all applicable taxes, duties, and similar charges.

Transfer. If a customer sells a covered Code Product during the Warranty Coverage Term, then that coverage may be transferred to the new owner by written notification from the original owner to Code Corporation at:

CodeOne Service Center 12393 South Gateway Park Place, Suite 600 Draper, UT 84020

Limitation on Liability. Code's performance as described herein shall be Code's entire liability, and the Customer's sole remedy, resulting from any defective Code product. Any claim that Code has failed to perform its warranty obligations as described herein must be made within six (6) months of the alleged failure. Code's maximum liability related to its performance, or failure to perform, as described herein shall be limited to the amount paid by Customer for the Code product that is subject to the claim. In no event will either party be liable for any lost profits, lost savings, incidental damage, or other economic consequential damages. This is true even if the other party is advised of the possibility of such damages.

EXCEPT AS MAY BE OTHERWISE PROVIDED BY APPLICABLE LAW, THE LIMITED WARRANTIES DESCRIBE HEREIN REPRESENT THE ONLY WARRANTIES CODE MAKES WITH RESPECT TO ANY PRODUCT. CODE DISCLAIMS ALL OTHER WARRANTIES, WHETHER EXPRESSED OR IMPLIED, ORAL OR WRITTEN, INCLUDING WITHOUT LIMITATION IMPLIED WARRANTIES OF MERCHANTABILITY, FITNESS FOR A PARTICULAR PURPOSE AND NON-INFRINGEMENT.

THE REMEDIES DESCRIBED HEREIN REPRESENT CUSTOMER'S EXCLUSIVE REMEDY, AND CODE'S ENTIRE RESPONSIBILITY, RESULTING FROM ANY DEFECTIVE CODE PRODUCT.

CODE SHALL NOT BE LIABLE TO CUSTOMER (OR TO ANY PERSON OR ENTITY CLAIMING THROUGH CUSTOMER) FOR LOST PROFITS, LOSS OF DATA, DAMAGE TO ANY EQUIPMENT WITH WHICH THE CODE PRODUCT INTERFACES (INCLUDING ANY MOBILE TELEPHONE, PDA, OR OTHER COMPUTING DEVICES), OR FOR ANY SPECIAL, INCIDENTAL, INDIRECT, CONSEQUENTIAL OR EXEMPLARY DAMAGES ARISING OUT OF OR IN ANY MANNER CONNECTED WITH THE PRODUCT, REGARDLESS OF THE FORM OF ACTION AND WHETHER OR NOT CODE HAS BEEN INFORMED OF, OR OTHERWISE MIGHT HAVE ANTICIPATED, THE POSSIBILITY OF SUCH DAMAGES.